

KENT PRAIRIE ELEMENTARY SCHOOL

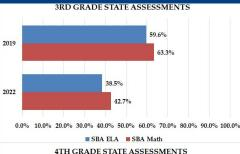


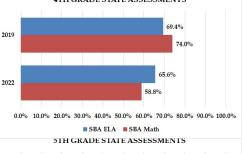
Our School's Mission

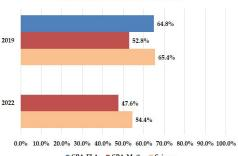
We are committed to improving student learning in a consistent and measurable way. We provide a positive, supportive and nurturing environment where staff, parents, and community collaborate to enhance each student's achievement.

1216 East 5th Street Arlington, WA 98223 Phone 360.618.6270 Fax 360.618.6275

Student Assessment Result Comparisons







Washington State Report Card

don't have access to a computer.

school data at the state, school district and school building level. The report card includes information like assessment results, teacher qualifications and other information. View the report card at: washingtonstatereportcard.ospi.k12.wa.us. You can also visit your child's school if you

The Washington State Report Card shows

Colleen Van Belle, Principal

Annual School Performance Report – 2021-22

2021-22 District Year-End	General	Associated	Debt	Capital	Transportation
Fund Balance	Fund	Student Body	Service	Projects	Vehicle
Beginning Fund Balance	\$12,203,909	\$710,419	\$1,068,966	\$14,513,049	\$876,016
Total Revenues	89,222,920	510,710	24,345	6,614,694	472,693
Total Expenditures	90,945,161	447,525	2,331,315	9,943,227	843,303
Inter Fund Transfer	(300,000)		2,330,976	(2,214,935)	183,959
Ending Fund Balance	\$10,181,668	\$773,604	\$1,092,972	\$8,969,581	\$689,365
Budgeted Projected FB	\$10,200,000	\$730,000	\$1,097,534	\$7,213,043	\$686,000

Student Demographics

Enrollment	660 (2021-22)
Expenditures per pupil	\$16,379
Students Regularly Attend	83.5%
Free/Reduced-Price Meals (D	oistrict)32%
Special Education (Districtwice	de) 14%

Race/Ethnicity

American Indian/Alaskan Native	2.1%
Asian	1.7%
Black/African American	0.2%
Hispanic/Latino of any race (s)	15.9%
Pacific Islander	0.9%
Two or more races	9.4%
White	69.8%

Facility Use

Kent Prairie Elementary opened in 1993 and houses kindergarten through fifth-grade general education classrooms, a resource room and a remedial assistance room. Kent Prairie also houses the district program for K-5 students who need extended resource support. The PTA has added playground equipment over the years. A 2020 Capital Levy funded the installation of a secured entryway at Kent Prairie. You are invited to become an active part of our school.

Survey Results

A summary of the district's 2022 Family and Community Survey can be seen here: https://www.asd.wednet.edu/communications/surveys

School Improvement Plan

For the 2022-23 School Year, Kent Prairie Elementary School's school improvement efforts will engage staff in meaningful professional development and action steps to increase collective efficacy in tier one instruction by:

- Embracing the Universal Design for Learning (UDL) principles of variability and firm goals-flexible means.
- Implementing the PurposeFull People (Social-Emotional-Academic Learning (SEAL) Curriculum)
- Transforming instruction into diverse and accessible learning opportunities that embrace student variation.

Student success will be measured by Standardized Testing and Reporting (STAR) and Smarter Balanced Assessment data.