

KENT PRAIRIE ELEMENTARY SCHOOL

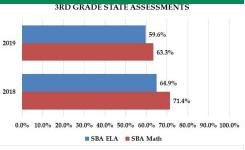


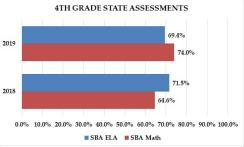
Our School's Mission

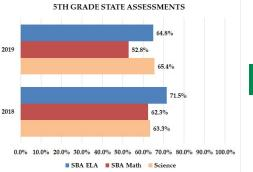
The Kent Prairie staff is committed to improving student learning in a consistent and measurable way. We provide a positive, supportive and nurturing environment where staff, parents, and community collaborate to enhance each student's achievement.

8110 - 207th Street NE Arlington, WA 98223 Phone 360.618.6260 Fax 360.618.6265

Student Assessment Result Comparisons







Washington State Report Card

The Washington State Report Card provides school data at the state, school district and school building level. The report card includes information like assessment results, teacher qualifications and other information. View the report card at washingtonstatereportcard.ospi.k12.wa.us. You can also visit your child's school if you don't have access to a computer.

Karl Olson, Principal

Annual School Performance Report-2018-19

2018-19 District Year-	General	Associated	Debt	Capital	Transportation
End Fund Balance	Fund	Student Body	Service	Projects	Vehicle
Beginning Fund Balance	\$8,658,550	\$713,956	\$5,331,422	\$576,230	\$1,312,962
Total Revenues	\$81,559,415	\$977,952	\$6,308,337	\$1,350,225	\$250,020
Total Expenditures	\$76,995,402	\$968,659	\$5,504,700	\$742,075	\$1,103,851
Inter Fund Transfer	(\$812,000)		\$49,544	\$250,000	\$512,456
Ending Fund Balance	\$12,410,563	\$723,249	\$6,184,603	\$1,434,380	\$971,587
Budgeted Projected FB	\$12,280,065	\$737,000	\$6,321,000	\$1,423,000	\$970,030

Student Demographics

Enrollment	727 (2019-20)
Expenditures per pupil	\$12,195
Students Regularly Attend	86.6%
Free/Reduced-Price Meals (Dist	rictwide) . 32%
Special Education (Districtwide)	14%

Race/Ethnicity

Hispanic/Latino of any race (s) 13.3%
American Indian/Alaskan Native 0.6%
Asian 1.4%
Black/African American 0.3%
Pacific Islander 1.0%
White 74.0%
Two or more races 9.5%

Facility Use

Kent Prairie Elementary opened in 1993 and houses kindergarten through fifth-grade general education classrooms, and a resource room and remedial assistance room. Kent Prairie also houses the district program for K-5 students who need extended resource support. The PTA has added playground equipment over the years. These outdoor areas are also used by the community when school is not in session. You are invited to become an active part of our school.

A summary of the district's 2018-19 Family and Community Survey can be seen here: https://www.asd.wednet.edu/communications/surveys

School Improvement Plan

Kent Prairie learning community members work toward the improvement of academic achievement and social/emotional growth for all students. We use a continuous improvement model as we investigate data sources, set goals, and implement key support strategies. Our staff members continue to enhance their "craft" as they take part in professional development related to student engagement, differentiation, assessment practices, trauma informed practices, and meeting the needs of students with different goals. As an internationally recognized professional learning community, we continue to collaborate on all curricular areas while promoting a growth mindset for our staff and students. Grade level teams work in concert with special education and remedial support staff, commit to a minimum of one hour per week to collaborate for improving student achievement, reviewing common assessments, and developing interventions and extensions for students. Students access technology programs on chrome books and iPads that provide opportunities for differentiated learning. These efforts support the continued growth and success of all members of our school community.